
How to View Your Tuition Rates



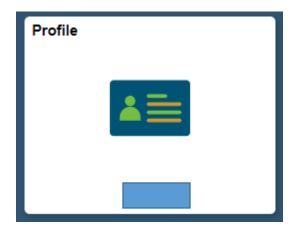
1. Log into MyCLC at the bottom of the CLC Website:



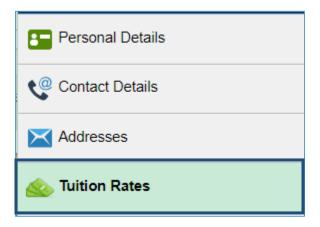
Then click on Student Center under the Launchpad on the left hand side:



2. Click on the **Profile** tile on the Student Homepage:



3. Click on Tuition Rates on the left sidebar:



4. The tuition rates page will show your current rates (for the current term) as well as future rates if applicable:

* Residency status defines your tuition rate and is determined by Home Address, adding or updating a Mailing address will not change your residency status or tuition rate. If you have recently changed your Home Address your tuition rates may change. Tuition rate changes may take 1-2 business days.

Tuition Rate
Residency status defines tuition rate and is determined by permanent home address. Special circumstances may affect tuition rates, visit https://www.clcillinois.edu/paying-for-college/tuition-fees for details.
Current
Fall 2019
Out of District
Future
Spring 2020
In District

5. If you recently changed your Home address and are going from out-of-district or out-of-state to in-district you will also need to submit the Change of Residency Status form along with required documentation. Your tuition rate will be changed within 1-2 business days after we receive the form.